BALTIC IℕL FARMLAND

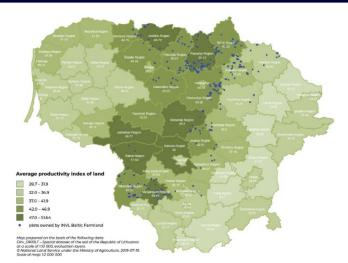
Key information for 6 months of 2021

INVL Baltic Farmland, AB was established on 29 April 2014 on the basis of a part of assets split-off from Invalda INVL, one of the leading asset management groups in the Baltic region.

INVL Baltic Farmland manages shares of companies investing into agricultural land. INVL Baltic Farmland has 100% in 18 companies own aproximately 3 thousand hectares of agricultural land in Lithuania

Companies - land owners and joint-stock company INVL Baltic Farmland, on 30 June 2015 have signed a Basic Property Administration Agreement with INVL Farmland Management which administrates agricultural land owned by the companies in order to ensure steady growth of income for the shareholders and the value of the land. On 28 December 2020, the Agreement's Amendment was concluded, based on which the term of the Basic Property Administration Agreement was extended until 31 December 2025.

Shares of INVL Baltic Farmland are listed on Nasdaq Vilnius stock exchange Secondary list since 4 June 2014.



The land plots which the company owns are in the most productive regions of Lithuania. They're indicated in blue

Main characteristics of INVL Baltic Farmland shares admitted to trading		
Shares issued and total voting rights granted by the issued shares, units	3,291,549	
Number of votes for the quorum of the General Shareholders Meeting, units	3,228,510	
Nominal value for one share, EUR	0.29	
Total nominal value, EUR	954,549.21	
ISIN code	LT0000128753	
Exchange, List	AB Nasdaq Vilnius, Secondary list	

The Board of INVL Baltic Farmland (term of office 2018-2022) and the Manager (director)



Alvydas Banys 25+ years in the Baltic

private equity and asset

management market

Indrė Mišeikytė 8+ years direct experience

in the Baltic private

equity market

Darius Šulnis 25+ years experience in the

Baltic private equity and

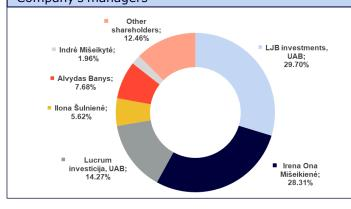
asset management market



Eglė Surplienė 25+

experience in the Baltic securities market

INVL Baltic Farmland shareholders with over 5% of the authorized capital and / or votes and votes held by the Company's managers



EUR 8.65 Share price as of 30 June 2021.

EUR 27.927 mln. Capitalisation as of 30 June 2021.

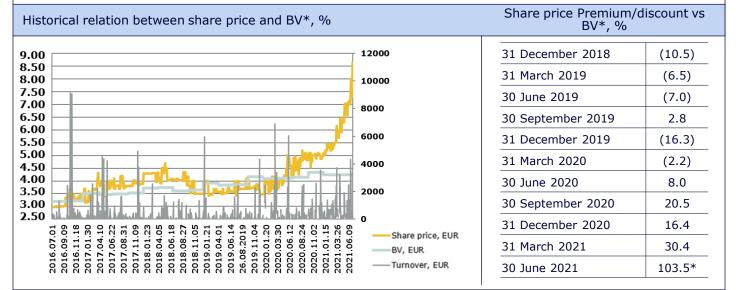
For more information please visit: <u>https://invlbalticfarmland.com/</u>

BALTIC IℕL FARMLAND

Key information for 6 months of 2021

	30-06-2019	30-06-2020	30-06-2021
Book value of land, EUR thousand	13,860	14,686	15,364
Cash, EUR thousand	165	86	164
Other assets, EUR thousand	391	532	455
Consolidated equity, EUR thousand	12,444	13,285	13,734
Deferred income tax liabilities, EUR thousand	1,381	1,507	1,609
Deferred revenue, EUR thousand	302	307	320
Other liabilities, EUR thousand	289	205	320
Controlled cultivated cropland area, thousand ha	3	3	3
Average rental income per hectare, EUR	202	206	215
Book value of one share (BV), EUR*	3.85	4.11	4.25
Dividend yield, %*	2.8	2.3	1.7
Profit (loss), EUR thousand	01.01.2019- 30.06.2019	01.0.2020- 30.06.2020	01.01.2021- 30.06.2021
Revenue	302	307	320
(Allowance for) reversal of impairment of trade receivables	(50)	(32)	-
Profit before tax	170	198	236
Net profit	137	165	203

*The Company publishes Alternative performance measures (AVR), that are in use of the Company, provides indicators definitions and calculation formulas. All the information is disclosed in the Company's web site section "For Intestors" \rightarrow "Reports" \rightarrow "Indicator formulas". The link is provided: https://www.invlbalticfarmland.com/lit/en/investor-relations/indicator-formulas



INVL Baltic Farmland, AB schedule of dividends allocated per share since the beginning of the Company's operations



In 2018 the General Shareholders Meeting of the Company approved the new Dividend Payment Policy. According to the Policy, it is decided to allocate EUR 0.10 dividend per share.

The Annual General Shareholders Meeting of the Company held on 9 April 2021 approved to allocate a dividend of EUR 0.15 per share for the year 2020. The dividends for the year 2020 were paid from 7 May 2021.

For more information please visit: <u>https://invlbalticfarmland.com/</u>

* Limited supply of shares and increased demand have led that the gap between the share price and the share of equity per share increased